# **MACHINE BEARINGS**





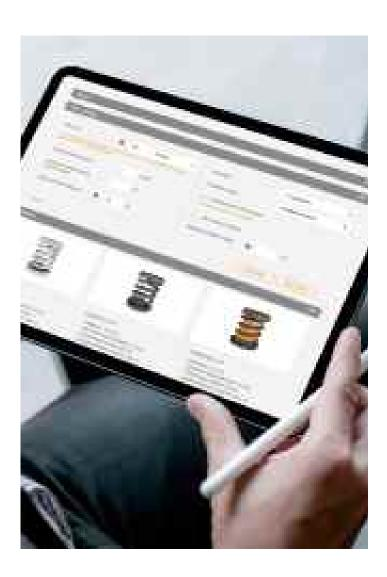
# **OVERVIEW**

Steel springs	Page 6
Isotop <sub>®</sub> SD, Isotop <sub>®</sub> MSN, Isotop <sub>®</sub> SD-BL, Isotop <sub>®</sub> MSN-BL	
Steel springs with damper cores	Page 10
Isotop <sub>®</sub> DSD, Isotop <sub>®</sub> DMSN, Isotop <sub>®</sub> DSD-BL, Isotop <sub>®</sub> DMSN-BL	
Vibration dampers	Page 14
Isotop® MSN-DAMP, Isotop® Compact, Sylomer® Compressor Grommet	
Ceiling hangers	Page 18
Isotop <sub>®</sub> SD/Z, Isotop <sub>®</sub> MSN/Z, Isotop <sub>®</sub> MSN/Z-LC	
Pressure-tension elements	Page 22
Isotop <sub>®</sub> DZE 3D, Isotop <sub>®</sub> DZE, Isotop <sub>®</sub> DZE Mini, Isotop <sub>®</sub> DZE-BL	
Sandwich elements	Page 26
Isotop <sub>®</sub> SE pro, Isotop <sub>®</sub> SE light, Isotop <sub>®</sub> SE-DE, Isotop <sub>®</sub> SE-DE Elevator	
Machine mountings	Page 30
Isotop⊚ ENI, Isotop⊚ Transformer Pad TR	
Type overview	Page 34

# **EQUIPCALC**

EquipCalc, the online selection program, makes finding the right Isotop® product even easier.

A suggested product, together with a number of alternatives, is selected using data such as the weight of the bedded item and the number of bearings. The EquipCalc Module Planner enables systems consisting of a number of elements with up to two layers to be modelled and calculated.



We can also help customers with complex system requirements. Our service portfolio includes:

- Calculations
- Efficacy forecasts
- · Customer-specific solutions

#### Register now and try out



apps.getzner.com



Heat pumps

## Steel springs with damper cores Vibration dampers



Compressors

# Steel springs with damper cores Page 10 Vibration dampers Page 14

Page 10

Page 14



Air handling units

## **Steel springs with damper cores Sandwich elements**Page 10 Page 26



Fans

## **Steel springs** Page 6



Chillers

Steel springs with damper cores	Page 10
Sandwich elements	Page 26
Pressure-tension elements	Page 22



Machinery/conveyor systems

Steel	springs		Page 6
Steel	springs	with damper cores	Page 10



Combined heat and power plants/generators

Steel springs with damper cores	Page 10
Pressure-tension elements	Page 22
Sandwich elements	Page 26




**Pumps** 

Steel springsPage 6Steel springs with damper coresPage 10Pressure-tension elementsPage 22



Pipes

## **Ceiling hangers** Page 18



Lift systems

## Sandwich elements Page 26



Transformers

**Steel springs with damper cores Sandwich elements**Page 10
Page 26



Medical technology

**Steel springs with damper cores Sandwich elements**Page 10
Page 26



# STEEL SPRINGS





Using steel springs as vibrationisolating elements brings many advantages, which can significantly
improve both the performance and
reliability of isolated devices. Due
to their low natural frequency, steel
springs have excellent isolation
properties and are particularly suitable for machines such as fans or
ventilators that exhibit low-frequency
disturbing frequencies.

Rotating machine parts cause vibrations, which result in vertical loads. This is why we use specially developed steel springs that are particularly suitable for machines operating at low motor speeds.

## Damping characteristics

Steel springs have a low natural frequency, making them ideal for applications that generate low-frequency noise, as well as for the effective decoupling of fans.

#### Load range

To ensure effective decoupling, the design of the steel springs must be correct. Too large a deflection must be avoided, as otherwise the springs will jam. If the windings touch, the connection becomes rigid and creates a sound bridge. Tensile forces or even horizontal forces should be avoided when using steel springs, therefore solutions that consist of just steel springs is not recommended in windy locations.

#### Range of use

Steel springs were designed to damp vibrations and to absorb shocks in a vertical direction. They are widely used in the automotive industry, in machine engineering and in the construction industry.

## PRODUCT BENEFITS

Available in two different sizes, Isotop® MSN and Isotop® SD cover a load range from  $3 \, \text{kg}$  to  $4,730 \, \text{kg}$ . As well as individual springs, they can also be used as block elements. Sylomer® is also used with the block elements and the Isotop® FP/K footplate as an anti-slip mat and effectively dampens the resonance frequency of the steel spring. In addition, Isotop® FP/K can also be used to fasten a single steel spring to the foundation.



Isotop<sub>®</sub> SD



Isotop<sub>®</sub> MSN



Isotop<sub>®</sub> SD-BL



Isotop<sub>®</sub> MSN-BL

#### Quality made by Getzner

By employing the highestquality materials, precise production techniques and a sophisticated product design, we ensure that the compression springs are tailored perfectly to the respective load requirements. The springs are characterised by their durability and high resistance to environmental conditions, making them ideal for use in challenging environments.

## Overall height

Both Isotop® MSN and Isotop® SD have the same overall height within the product family:

- Isotop<sub>®</sub> MSN 57 mm
- Isotop® SD 94 mm
   This enables rapid adjustments to be made when the load profile changes. The installation space itself does not have to be altered a significant advantage both during the product development process and during on-site installation.

#### **Block elements**

Isotop® BL block elements extend the load range of the individual steel springs by bringing together a number of springs at a single bearing point. They can be easily adjusted and configured according to the specific needs of the customer. Different types are available as standard.





# STEEL SPRINGS WITH DAMPER CORES





Steel springs with a damper core are special spring elements designed to combine the properties of springs with the benefits of the internal damper core. This combination enables dynamic loads to be absorbed effectively and unwanted vibrations to be reduced.

Steel springs with damper cores are widely used in various industrial sectors. The damper core helps to improve overall performance. Excitations are absorbed effectively to dampen the overall system.

#### **Combined properties**

As they absorb and store mechanical energy, steel springs offer excellent damping characteristics. The integrated damper core – frequently made from viscoelastic materials – ensures that some of this energy is converted into heat, effectively damping vibrations and shocks. This combination results in optimal vibration isolation, with shock pulse damping at the same time.

## Improved stability and control

The integrated damper core not only dampens any vibrations, it also stabilises the spring itself. The spring moves in a more controlled and uniform manner, minimising lateral vibrations and unwanted movements. This results in improved stability and control in the application, thus increasing the reliability and performance of the entire spring-damper unit.

## Reduced maintenance costs

Steel springs with damper cores are very effective in reducing shocks and shock pulses, preventing them from affecting the machine or device. When energy is absorbed efficiently, the load on the various components is reduced, extending the service life of the devices. Maintenance intervals can usually be extended accordingly.

## PRODUCT BENEFITS

We have extensive experience in the manufacture of polyurethane (PU) and springs. As a result, our products boast outstanding performance and long-term reliability. The specific benefits of PU compared with conventional elastomers, such as its high load capacity and long service life, make a significant contribution to the quality of our products.



Isotop<sub>®</sub> DSD



Isotop<sub>®</sub> DMS



Isotop<sub>®</sub> DSD-BL



Isotop<sub>®</sub> DMSN-BL

## Design and quality assurance

Having PU products and springs made by the same company guarantees the seamless design and harmonisation of the individual components. This ensures that the products are of the highest quality, which leads to improved performance and a longer service life.

#### Long-term reliability

Steel springs are well known for their strength and durability. They are able to resist repeated load cycles and retain their mechanical properties over long periods of time. The integrated polyurethane damper cores makes them even more robust. Our PU products will retain their damping characteristics for decades into the future, even after repeated use. This combination makes steel springs with damper cores particularly suitable for applications that demand a consistently reliable performance, even under challenging conditions.

#### Overall height

Like the steel springs, both the Isotop® DMSN and Isotop® DSD have the same overall height across the product family. This has advantages both during the product development process and during on-site installation.

- Isotop<sub>®</sub> DMSN 57 mm
- Isotop<sub>®</sub> DSD 94 mm





# VIBRATION DAMPERS





Vibration dampers help machines and devices operate more quietly and efficiently. Without effective vibration dampers, vibrations will cause unpleasant noise disturbance and potential damage to the structure of the building. Vibration dampers absorb these vibrations and prevent them from being transferred to the building, extending the service life of the device and increasing comfort levels in living and working areas.

High-quality vibration dampers combine low natural frequencies with excellent stability. In applications such as the internal decoupling of compressors in heat pumps, the pipework is protected and any vibrations are decoupled. The following properties are particularly important.

#### Low natural frequency

Vibration dampers must be able to effectively isolate a broad range of frequencies. Having a low natural frequency is the best way to achieve this. Note that the ratio of excitation frequency to natural frequency should be greater than 1.41. Only then will both low and high frequencies, as well as every type of vibration, be minimised. In the case of a heat pump, for example, vibrations are perceived as airborne noise.

#### Durability

To ensure uninterrupted operation, the dampers must be durable and resistant to wear and environmental conditions. Of particular relevance here is the choice of material, which should be resistant to temperature fluctuations, moisture and chemical effects. This will ensure that the vibration dampers perform reliably well into the future.

#### Easy to install

The quick and easy installation of the dampers reduces overall costs and the amount of time spent on their installation and maintenance. These are important aspects for installers and maintenance engineers, since straightforward handling results in faster commissioning and shorter downtimes.

## PRODUCT BENEFITS

Isotop® MSN-DAMP, Isotop® Compact and Sylomer® Compressor Grommet are highly effective polyurethane vibration dampers that were specially developed to meet heat pump requirements. They are the product of choice for manufacturers whenever both primary and secondary airborne noise have to be effectively reduced. The internal components, such as the compressor, have elastic bearings. These dampers are also widely used in other devices in which vibration isolation and noise reduction are important.



 $\textbf{Isotop}_{\circledast} \ \textbf{MSN-DAMP}$ 



Isotop<sub>®</sub> Compact



 $\textbf{Sylomer}_{\circledast} \ \textbf{Compressor Grommet}$ 

## Superior material quality and durability

Isotop® MSN-DAMP, Isotop® Compact and Sylomer® Compressor Grommet are made from high-quality PU materials. These materials provide exceptional durability and resistance to environmental conditions. Our vibration dampers retain their effectiveness over the entire service life of the bedded device, even in challenging situations.

#### **User-friendly design**

During the development of the vibration dampers, we placed a great deal of importance on ensuring that they are quick and easy to install. This greatly reduces installation time and costs and makes maintenance much more straightforward. Customers can be confident that their heat pumps will be operational in no time at all and work reliably for many years to come.

## Optimum adaptability and configurability

We offer a broad portfolio of standard products with a choice of connection options that covers most application situations. In addition, the dampers can be customised to ensure they satisfy the individual requirements of an application.





# **CEILING HANGERS**





Ceiling hangers are special products used to suspend various components in building services equipment systems. They provide a robust and secure attachment for pipework, ventilation ducts and other ceilingmounted components.

Various versions and materials are available on the market to meet the specific requirements of the installation and provide a reliable support for an extended period of time. Ceiling hangers must be able to satisfy the following minimum requirements.

## High load-bearing capacity and stability

Ceiling hangers must be robust and stable enough to safely support the weight of suspended fittings such as pipework, ventilation ducts and lighting systems. They must also resist the additional loading caused by movements or vibrations without adversely affecting the safety and functionality of the system as a whole.

## Easy and flexible installation

The fixtures are designed to be installed quickly and easily. What is important is that the ceiling hangers are flexible and can be fitted to different types of ceiling without any difficulty. They must also be able to be adapted to various installation configurations to fulfil the requirements of the many different types of building project.

#### Vibration isolation

To minimise the transmission of noise and vibration, ceiling hangers must have effective vibration isolation properties. There is no other way of protecting the building structure from vibrations and its users from secondary airborne noise. This increases comfort levels in buildings and increases the service life of the installations.

## **PRODUCT BENEFITS**

Our Isotop® SD/Z, Isotop® MSN/Z and Isotop® MSN/Z-LC products are three superb ceiling hanger solutions that are ideal for building services equipment. During their development, close attention was paid to customer benefits, performance and handling. The SD/Z and MSN/Z series provide the highest levels of performance; also available is the MSN/Z-LC series, which offers a practical alternative for specific attachments.







Isotop<sub>®</sub> MSN/Z



 $Isotop_{\circledast}\ MSN/Z\text{-}LC$ 

## A single installation point

Our Isotop® SD/Z, Isotop® MSN/Z and Isotop® MSN/Z-LC series are characterised by their use of a single attachment point. This innovative design significantly reduces the amount of installation work and minimises the risk of fastening errors, resulting in a much simpler installation process and ensuring a reliable and secure attachment.

#### Proven steel springs

Our ceiling hangers use the proven Isotop® SD and Isotop® MSN steel springs; these have a low natural frequency and provide effective vibration damping. The identical design of the steel springs and ceiling hangers makes life much easier for the customer.

## Robust version with high stiffness

Ceiling hangers from the Isotop® SD/Z and Isotop® MSN/Z series have a high-strength suspension that increases the stiffness and ensures that the springs are fully effective. This prevents the unwanted effects caused when the housing is not sufficiently rigid and guarantees precise vibration damping.





# PRESSURE-TENSION ELEMENTS





Pressure-tension elements are special components developed to absorb both pressure and tensile forces. They are used in a wide range of applications involving both dynamic and static loads, and are used in many sectors, such as machine engineering and the building and construction industry.

Pressure-tension elements are made from high-strength materials such as steel, aluminium or specialised composite materials. These materials have a high load-bearing capacity and ensure a long service life. Elastomers are used as the isolating layer to provide effective vibration isolation and shock damping.

#### High load capacity

Pressure-tension elements are designed to withstand both high pressures and high tensile forces. The ability to withstand such forces is essential for the safety and stability of machinery.

#### Differing requirements

A variety of requirements exist with respect to the pressures and tensile forces that are encountered, which means different materials have to be employed. An effective material mix will strike the right balance between the vibration damping of high amplitudes as well as the best possible vibration isolation.

#### **Versatile**

Thanks to their design, pressure-tension elements can be used in a wide variety of applications. They are ideal in situations where lifting forces occur, such as with variable-speed motors, wind loads, lateral acceleration or when pumps start up. These elements ensure the reliable performance of the machines and systems in which they are installed.

## PRODUCT BENEFITS

Isotop® DZE is used in various industrial sectors, including machine engineering, the building and construction industry, transport and plant engineering. Its sophisticated design and superior properties make it the perfect choice for projects with stringent requirements in terms of load capacity, vibration damping and reliability.








Isotop<sub>®</sub> DZE



Isotop<sub>®</sub> DZE Mini



Isotop<sub>®</sub> DZE-BL

# Effective vibration damping in all spatial directions

The brand new Isotop® DZE 3D offers a ground-breaking solution for the effective damping of vibrations in all spatial directions. Its patented chamber technology makes the Isotop® DZE 3D not only extremely robust, it also successfully satisfies the strict requirements for a seismic machine bearing, as demonstrated by an independent testing institute.

## Effective damping of shocks and isolating of vibrations

One of the outstanding features of our Isotop® DZE products is their ability to effectively dampen the shocks and isolate the vibrations that are transmitted into the structure of a building. This is achieved using an innovative combination of Sylodamp®, Sylomer® and Sylodyn® PU materials. Combining these materials intelligently enables both short-term shock loadings and continuously occurring vibrations to be effectively isolated.

## Durable and maintenance-free

Employing high-quality materials and precise manufacturing methods gives our Isotop® DZE products their durable and maintenance-free properties. They also result in much lower operating costs, a longer service life for the bedded devices, and maximise system availability.





# **SANDWICH ELEMENTS**





Sandwich elements are innovative vibration isolators characterised by their high stability and low weight. They typically consist of a pressure distribution plate and an isolating layer. The pressure distribution plates in sandwich elements are mainly produced from strong materials like steel to distribute the load evenly. The isolating layer is often made from lightweight materials such as polyure-thane foam.

The pressure distribution plate allows the sandwich elements to be used with various frame sizes. All that needs to be considered is the weight exerted on the respective bearing point.

#### **High stiffness**

Even though they are very light, sandwich elements offer structural strength paired with excellent isolation properties. This is achieved by a unique combination of rigid pressure distribution plates and lightweight isolating layers. Sandwich elements are ideal for applications in which weight-saving and high load capacities are demanded.

## Excellent isolating properties

The PU foams used as the isolating layer account for the outstanding acoustic isolating properties of the sandwich elements. They are therefore ideally suited for applications in buildings in which sound control is important.

## Easy to install and maintain

Sandwich elements are easy to handle and install owing to their light weight and construction method, which considerably reduces installation time and costs. Generally speaking, sandwich elements are also low maintenance, resulting in a further reduction in operating costs.

## PRODUCT BENEFITS

Our Isotop<sub>®</sub> SE product family covers a number of different types, each of which is optimised for specific ranges of use and requirements.



Isotop<sub>®</sub> SE pro



Isotop<sub>®</sub> SE light



Isotop<sub>®</sub> SE-DE



Isotop® SE-DE Elevator

#### Straightforward design

Our Isotop® SE family offers excellent vibration damping to protect sensitive devices and structures. The load on the bearing is distributed evenly thanks to the integrated pressure distribution plate, simplifying both the design and installation process, while also reducing the planning workload and minimising the risk of installation errors. The individual types are differentiated by their different colours, making their correct installation a very simple matter.

## Versatile application options

Isotop® SE products are designed for use in industrial applications, in machine engineering, and in the building and construction industry, where high performance requirements exist. Their light weight makes Isotop® SE pro and Isotop® SE light extremely easy to transport and install.

## Broad frequency spectrum

The Isotop® SE-DE and Isotop® SE-DE Elevator product types use two different types of elastomer layer to create a single product that combines optimised damping with vibration isolation in a single component. This enables them to be used across a broad frequency spectrum, which makes the product types perfect for a wide variety of applications. Isotop® SE-DE Elevator meets the requirements of category EL-3 as per DIN 8989 (VDI2566). The sandwich elements also have an anti-slip layer made from Sylomer®.





# **MACHINE MOUNTINGS**





Machine mountings are required for installing and operating machines and systems. Their main function is to level out and stabilise the machines. Precise levelling ensures that the machine is stable and in the correct position, which is essential for smooth and efficient operation. Stable machine mountings also help to keep the machine securely in position, which prevents accidents and damage.

In many instances, elastic machine mountings make a lot of sense. They combine the advantages of a machine mounting with an elastic layer and are able to absorb vibrations very efficiently. This results in quieter machine operation, as the transmitted vibrations are reduced. The elastic bearing of the machine mountings enables both machine performance to be optimised and increases comfort and safety in the workplace. The properties listed below should be taken into account.

#### Height-adjustable

Precise levelling of the machine is often necessary to ensure its proper operation. Height-adjustable machine mountings allow the height of the machine to be adjusted very easily, which is particularly useful if the floor is uneven.

## Load capacity

The machine mountings must be able to reliably bear the weight of the machine and absorb any dynamic loads. The maximum load-bearing capacity should therefore always be chosen according to the total loading of the machine.

## Damping characteristics

The ability to dampen vibrations and oscillations is the key factor that will extend the service life of the machine and reduce noise levels. Elastic machine mountings made from special materials such as polyurethane can be particularly effective in these situations.

## **PRODUCT BENEFITS**

Our Isotop® ENI machine mountings contain a layer of high-quality polyurethane that has outstanding damping characteristics. An integrated ball-and-socket joint compensates for uneven floors and sloping. A uniform distribution of the load across the entire surface of the machine mounting increases the stability and safety of the machine installation.



Isotop® ENI 25-80



Isotop<sub>®</sub> Transformer Pads

#### **Effective damping**

Our products are designed for classical machine bearings covering a load range of up to 260 kg per loading point. Our Isotop® TR transformer bearing was designed for loads as high as 10,000 kg. With different subdivisions of the load range using intermediate types, both types offer optimum material capacity and the resulting excellent damping characteristics. Polyurethane effectively reduces vibrations and extends the service life of the machine components.


## **Chemical resistance**

The high degree of chemical resistance of polyurethane allows it be laid directly onto the floor, making Isotop® ENI machine mountings the ideal candidate for industrial applications, as oils and chemicals – the most widely spilled consumables – pose no problems whatsoever. A longer service life and reliable operation are ensured, even in challenging environments.

#### Simple installation

Getzner machine mountings are designed in such a way that makes them very easy to install and to adapt to the various requirements of the machine. Their height is easy to adjust and the ability to align them quickly enables the machines to be levelled and stabilised very precisely. This increases both the efficiency and the productivity of the bedded machine.





# TYPE OVERVIEW MACHINE BEARINGS

The Isotop® type overview is also available online.



## Steel springs



	Max. loa	ıd	
Туре	in kg	in N	Order no.
SD spring element, galvanised			
Isotop⊚ SD 1	20	196	39443
Isotop⊛ SD 2	33	324	39444
Isotop⊚ SD 3	52	510	39003
Isotop⊚ SD 4	82	804	39455
Isotop® SD 5	123	1.206	39004
Isotop⊚ SD 6	195	1.913	39456
Isotop⊚ SD 7	310	3.041	39457
Isotop⊚ SD 8	420	4.120	39458
Isotop⊚ SD 9	525	5.150	39459



20	196	39460
33	324	39461
52	510	39462
82	804	39463
123	1.206	39464
195	1.913	39465
310	3.041	39466
420	4.120	39467
525	5.150	39468
	33 52 82 123 195 310 420	33 324 52 510 82 804 123 1.206 195 1.913 310 3.041 420 4.120



Base plate FP/K	with damping	element for SD

Isotop⊚ FP/K 1−9	for SD 1to 9	38216
Isotop⊚ FP/K1-9 KTL	for SD1to 9	39158



	Max. load			
Туре	in kg in N	Order no.		
Base plate FP for SD				
Isotop® FP1−9	for SD 1to 9	39536		
Isotop® FP1-9 KTL	for SD 1to 9	39537		



## Height adjustment for SD

Isotop® NV 1−9	М	10	for SD 1to 9	47321



## MSN spring element, galvanised

Isotop⊚ MSN 1	3	29	39376	
Isotop⊚ MSN 2	5	49	39377	
Isotop® MSN 3	9	88	39378	
Isotop⊚ MSN 4	14	137	39379	
Isotop⊚ MSN 5	23	226	39380	
Isotop⊚ MSN 6	35	343	39381	
Isotop⊛ MSN 7	53	519	39382	
Isotop⊚ MSN 8	90	883	39383	



## MSN spring element, cathodic dip coated

more spring crement, carnoare alp coarea				
Isotop <sub>®</sub> MSN 1 KTL	3	29	39384	
Isotop <sub>®</sub> MSN 2 KTL	5	49	39415	
Isotop <sub>®</sub> MSN 3 KTL	9	88	39416	
Isotop⊚ MSN 4 KTL	14	137	39417	
Isotop <sub>®</sub> MSN 5 KTL	23	226	39418	
Isotop <sub>®</sub> MSN 6 KTL	35	343	39419	
Isotop <sub>®</sub> MSN 7 KTL	53	519	39420	
Isotop <sub>®</sub> MSN 8 KTL	90	883	39421	



## Height adjustment for MSN

Isotop® NV 1-8 MSN	M8	for MSN 1to 8	47322
--------------------	----	---------------	-------



## SD block element

Isotop <sub>®</sub> SD-BL2-71/81	690	6.769	47298	
Isotop <sub>®</sub> SD-BL2-82/90	840	8.240	47300	
Isotop <sub>®</sub> SD-BL2-80/92	1.050	10.301	47299	
Isotop <sub>®</sub> SD-BL4-84/90	1.680	16.481	47282	
Isotop⊚ SD-BL4-82/92	1.890	18.541	47284	
Isotop <sub>®</sub> SD-BL4-80/94	2.100	20.601	47285	
Isotop <sub>®</sub> SD-BL6-84/92	2.730	26.781	47279	
Isotop <sub>®</sub> SD-BL9-80/99	4.730	46.401	47273	



	Max. Io	Max. load		
Туре	in kg	in N	Order no.	
DT spacer base for SD-BL2 and SD-BL4				
Isotop⊚ DT		-	47169	
Isotop <sub>®</sub> DT	_	_	47169	



MSN block element			
Isotop <sub>®</sub> MSN-BL4-52/62	117	1.147	47289
Isotop <sub>®</sub> MSN-BL4-74/80	212	2.079	47293
Isotop <sub>®</sub> MSN-BL4-70/84	360	3.531	47292
Isotop <sub>®</sub> MSN-BL6-72/84	465	4.561	47295
Isotop <sub>®</sub> MSN-BL6-70/86	535	5.248	47294
Isotop <sub>®</sub> MSN-BL9-73/86	695	6.817	47297
Isotop <sub>®</sub> MSN-BL9-70/89	800	7.848	47296

## Steel springs with damper



	Max. load		
Туре	in kg	in N	Order no.
DSD spring element, cathodic dip coated			
Isotop <sub>®</sub> DSD 1 KTL	24	235	39492
Isotop <sub>®</sub> DSD 2 KTL	39	383	39493
Isotop® DSD 3 KTL	57	559	39495
Isotop⊚ DSD 4 KTL	87	853	39496
Isotop⊚ DSD 5 KTL	140	1.373	39497
Isotop <sub>®</sub> DSD 6 KTL	200	1.962	39157
Isotop <sub>®</sub> DSD 7 KTL	365	3.581	39498
Isotop⊚ DSD 8 KTL	470	4.611	39499
Isotop® DSD 9 KTL	650	6.377	39500



Base plate FP/K with damping element for DSD


Isotop<sub>®</sub> FP/K 1–9 KTL for DSD 1 to 9 39158



Base plate FP for DSD, cathodic dip coated

Isotop<sub>®</sub> FP 1−9 KTL for DSD 1 to 9 39537







## DMSN spring element, cathodic dip coated

Isotop® DMSN 3 KTL	11	108	42389
Isotop <sub>®</sub> DMSN 4 KTL	16	158	42390
Isotop <sub>®</sub> DMSN 5 KTL	33	324	42397
Isotop® DMSN 6 KTL	45	441	42396
Isotop® DMSN 7 KTL	63	618	42394
Isotop <sub>®</sub> DMSN 8 KTL	100	981	42395



## Height adjustment for DMSN

Isotop® NV 1-8 MSN	М8	for DMSN 3 to 8	47322	
--------------------	----	-----------------	-------	--



#### DSD block element

400	3.924	47257
730	7.161	47258
940	9.221	47264
1.120	10.987	47262
1.300	12.753	47260
1.560	15.304	47271
1.880	18.443	47275
2.240	21.974	47274
2.600	25.506	47272
2.820	27.664	47281
3.900	38.259	47280
5.850	57.389	47283
	730 940 1.120 1.300 1.560 1.880 2.240 2.600 2.820 3.900	730 7.161 940 9.221 1.120 10.987 1.300 12.753 1.560 15.304 1.880 18.443 2.240 21.974 2.600 25.506 2.820 27.664 3.900 38.259



## DT spacer base for DSD-BL2 and DSD-BL4

Isotop <sub>®</sub> DT	-	_	_	47169



## DMSN block element

Isotop <sub>®</sub> DMSN-BL4-62/72	215	2.109	47239	
Isotop <sub>®</sub> DMSN-BL4-70/84	395	3.875	47240	
Isotop <sub>®</sub> DMSN-BL6-72/84	520	5.101	47248	
Isotop® DMSN-BL9-74/85	750	7.358	47242	
Isotop <sub>®</sub> DMSN-BL9-70/89	895	8.780	47241	
Isotop <sub>®</sub> DMSN-BL16-712/804	1.150	11.282	47246	
Isotop <sub>®</sub> DMSN-BL16-700/816	1.590	15.598	47244	

## **Vibration dampers**



	Max. Io	ad	
Туре	in kg	in N	Order no.
MSN-DAMP T/T			
Isotop® MSN-DAMP-70 T/T	6	59	49767
Isotop® MSN-DAMP-110 T/T	10	98	49768
Isotop <sub>®</sub> MSN-DAMP-170 T/T	19	187	49769
Isotop <sub>®</sub> MSN-DAMP-280 T/T	25	246	49771
Isotop <sub>®</sub> MSN-DAMP-350 T/T	35	343	49773



## MSN-DAMP B/T

INION DAINI D/ I			
Isotop <sub>®</sub> MSN-DAMP-70 B/T	6	59	49784
Isotop <sub>®</sub> MSN-DAMP-110 B/T	10	98	49774
Isotop <sub>®</sub> MSN-DAMP-170 B /T	19	187	49775
Isotop⊚ MSN-DAMP-280 B/T	25	246	49777
Isotop <sub>®</sub> MSN-DAMP-350 B/T	35	343	49778



#### MSN-DAMP B/B

2,2				
Isotop <sub>®</sub> MSN-DAMP-70 B/B	6	59	49779	
Isotop® MSN-DAMP-110 B/B	10	98	49780	
Isotop <sub>®</sub> MSN-DAMP-170 B /B	19	187	49781	
Isotop <sub>®</sub> MSN-DAMP-280 B/B	25	246	49782	
Isotop <sub>®</sub> MSN-DAMP-350 B/B	35	343	49783	



## Compact T/T

and the second s			
Isotop® Compact-4 T/T	4	41	39504
Isotop® Compact-9 T/T	8	79	39505
Isotop® Compact-15 T/T	15	147	39506
Isotop® Compact-20 T/T	27	264	39507
Isotop <sub>®</sub> Compact-40 T/T	37	363	38884
Isotop <sub>®</sub> Compact-50 T/T	50	491	39508
Isotop <sub>®</sub> Compact-70 T/T	63	619	39509
Isotop <sub>®</sub> Compact-100 T/T	95	931	39511



	Max. Id	Max. load		
Туре	in kg	in N	Order no.	
Compact B/T				
Isotop® Compact-4 B/T	4	41	39512	
Isotop® Compact-9 B/T	8	79	39513	
Isotop <sub>®</sub> Compact-15 B/T	15	147	39514	
Isotop® Compact-20 B/T	27	264	39515	
Isotop® Compact-40 B/T	37	363	39516	
Isotop® Compact-50 B/T	50	491	39517	
Isotop® Compact-70 B/T	63	619	39518	
Isotop <sub>®</sub> Compact-100 B/T	95	931	39520	



## Compact B/B

4	41	39521
8	79	39522
15	147	39523
27	264	39524
37	363	39525
50	491	39526
63	619	39527
95	931	39529
	8 15 27 37 50 63	8 79 15 147 27 264 37 363 50 491 63 619



## Compact B/-

Compact by				
Isotop <sub>®</sub> Compact-4 B/-	4	41	41135	
Isotop <sub>®</sub> Compact-9 B/-	8	79	41136	
Isotop <sub>®</sub> Compact-15 B/-	15	147	41137	
Isotop⊚ Compact-20 B/-	27	264	41138	
Isotop <sub>®</sub> Compact-40 B/-	37	363	41139	
Isotop <sub>®</sub> Compact-50 B/-	50	491	41140	
Isotop <sub>®</sub> Compact-70 B/-	63	619	41141	
Isotop <sub>®</sub> Compact-100 B/-	95	931	41143	



## Sylomer® Compressor Grommet CGR

<u> </u>			
Sylomer <sub>®</sub> Compressor Grommet CGR-3	3	29	42177
Sylomer <sub>®</sub> Compressor Grommet CGR-6	6	59	42178
Sylomer <sub>®</sub> Compressor Grommet CGR-10	10	98	41652
Sylomer® Compressor Grommet CGR-20	20	196	42179

## **Ceiling hangers**



	Max. load		
Туре	in kg	in N	Order no.
SD/Z			
Isotop <sub>®</sub> SD/Z 1	20	196	39547
Isotop <sub>®</sub> SD/Z 2	33	324	39548
Isotop⊚ SD/Z 3	52	510	39549
Isotop⊚ SD/Z 4	82	804	39550
Isotop <sub>®</sub> SD/Z 5	123	1.206	39551
Isotop <sub>®</sub> SD/Z 6	195	1.913	39552
Isotop <sub>®</sub> SD/Z 7	310	3.041	39553
Isotop⊚ SD/Z 8	420	4.120	48249



#### MSN/Z Isotop<sub>®</sub> MSN/Z 1 Isotop<sub>®</sub> MSN/Z 2 Isotop® MSN/Z 3 Isotop<sub>®</sub> MSN/Z 4 Isotop<sub>®</sub> MSN/Z 5 Isotop<sub>®</sub> MSN/Z 6 Isotop<sub>®</sub> MSN/Z 7 Isotop® MSN/Z 8



MSN/Z-LC			
Isotop <sub>®</sub> MSN/Z-LC 1	3	29	39540
Isotop⊚ MSN/Z-LC 2	5	49	39541
Isotop <sub>®</sub> MSN/Z-LC 3	9	88	39542
Isotop <sub>®</sub> MSN/Z-LC 4	14	137	39543
Isotop <sub>®</sub> MSN/Z-LC 5	23	226	39544
Isotop <sub>®</sub> MSN/Z-LC 6	35	343	38548
Isotop⊚ MSN/Z-LC 7	53	519	39545
Isotop® MSN/Z-LC 8	90	883	3 39546

## **Pressure-tension elements**



	Max. load		
Туре	in kg	in N	Order no.
DZE 3D			
Isotop® DZE 3D 200	200	1.962	50951
Isotop® DZE 3D 400	400	3.924	50952
Isotop® DZE 3D 600	600	5.886	50953
Isotop® DZE 3D 800	800	7.848	50954
Isotop® DZE 3D 1200	1.200	11.772	50955



#### DZE Isotop® DZE-1-NB-SP 1-layer 26 256 39614 Isotop® DZE-1-NC-SP 1-layer 53 520 39615 Isotop® DZE-1-ND-SP 1-layer 115 1.129 39616 Isotop® DZE-1-NE-SP 1-layer 200 1.962 39617 Isotop<sub>®</sub> DZE-1-HLL-SP5 1-layer 800 7.848 39618 Isotop® DZE-1-HLH-SP5 1-layer 1.030 10.104 39619 Isotop® DZE-2-NB-SP 24 39442 2-layer 236 Isotop® DZE-2-NC-SP 2-layer 452 39620 46 Isotop<sub>®</sub> DZE-2-ND-SP 2-layer 97 952 39621 Isotop® DZE-2-NE-SP 2-layer 166 1.629 39622 Isotop® DZE-2-HLL-SP5 6.180 39623 2-layer 630 Isotop<sub>®</sub> DZE-2-HLH-SP5 2-layer 820 8.044 39624



#### DZE Mini Isotop® DZE Mini NB SP1 8 79 49217 Isotop® DZE Mini NC SP1 17 49218 167 Isotop® DZE Mini ND SP3 49219 35 373 Isotop® DZE Mini NE SP3 60 589 49220 Isotop® DZE Mini NF SP3 100 981 49221 Isotop<sub>®</sub> DZE Mini HRB 3 SP3 230 2.256 49222



DZE block element			
Isotop <sub>®</sub> DZE-1-BL2-HLH-SP5 1-layer	2.065	20.258	42595
Isotop® DZE-1-BL4-HLH-SP5 1-layer	4.135	40.564	42597
Isotop® DZE-2-BL2-HLH-SP5 2-layer	1.635	16.039	42598
Isotop® DZE-2-BL4-HLH-SP5 2-layer	3.270	32.079	42599

## Sandwich elements



	Max. IO	Max. Ioad		
Туре	in kg	in N	Order no.	
SE pro				
Isotop <sub>®</sub> SE pro 9-1	90	883	47527	
Isotop® SE pro 14-1	148	1.452	47528	
Isotop <sub>®</sub> SE pro 28-1	290	2.845	47529	
Isotop <sub>®</sub> SE pro 67-1	630	6.181	47530	
Isotop <sub>®</sub> SE pro 133-1	1.150	11.282	47532	
Isotop® SE pro 225-1	2.050	20.111	47533	



## SE light

3L light				
Isotop <sub>®</sub> SE light 6-1	63	618	45949	
Isotop⊚ SE light 12-1	123	1.206	45950	
Isotop⊚ SE light 24-1	240	2.354	45951	
Isotop <sub>®</sub> SE light 47-1	470	4.610	45952	
Isotop® SE light 93-1	930	9.123	45953	



## SE-DE

SE-DE			
Isotop⊚ SE-DE 10	105	1.030	47270
Isotop <sub>®</sub> SE-DE 13	142	1.393	47263
Isotop <sub>®</sub> SE-DE 30	285	2.795	47268
Isotop <sub>®</sub> SE-DE 50	550	5.395	47266
Isotop⊚ SE-DE 100	1.080	10.594	47261
Isotop® SE-DE 170	1.730	16.971	47259
Isotop <sub>®</sub> SE-DE 280	2.840	27.860	47256



## SE-DE Elevator

Isotop⊚ SE-DE Elevator 13	150	1.471	47254	
Isotop⊚ SE-DE Elevator 30	310	3.041	47252	
Isotop⊚ SE-DE Elevator 50	620	6.082	47250	
Isotop⊚ SE-DE Elevator 100	1.250	12.262	47247	
Isotop⊚ SE-DE Elevator 170	2.190	21.483	47245	
Isotop® SE-DE Elevator 280	3.480	34.138	47243	

## Machine mountings




Туре	Max. Io in kg	Order no.	
ENI	ny	in N	0.46. 110.
Isotop⊚ ENI-60	61	598	45150
Isotop® ENI-115	115	1.128	45152
Isotop <sub>®</sub> ENI-175	176	1.726	45154
Isotop <sub>®</sub> ENI-285	260	2.551	45155



## Transformer Pad TR

	, · · · ·			
Isotop® TR-400	up to 100 mm	400	3.925	43099
Isotop <sub>®</sub> TR-1000	up to 100 mm	1.000	9.810	43100
Isotop <sub>®</sub> TR-2500	up to 100 mm	2.500	24.525	43101
Isotop® TR-5000	up to 100 mm	5.000	49.050	43102
Isotop® TR-10000	up to 100 mm	10.000	98.100	43103
Isotop® TR-400	101 – 150 mm	400	3.925	43202
Isotop® TR-1000	101 – 150 mm	1.000	9.810	43204
Isotop® TR-2500	101 – 150 mm	2.500	24.525	43206
Isotop® TR-5000	101-150 mm	5.000	49.050	43208
Isotop® TR-10000	101 – 150 mm	10.000	98.100	43210
Isotop® TR-400	151 – 200 mm	400	3.925	43203
Isotop® TR-1000	151 – 200 mm	1.000	9.810	43205
Isotop® TR-2500	151 – 200 mm	2.500	24.525	43207
Isotop <sub>®</sub> TR-5000	151 – 200 mm	5.000	49.050	43209
Isotop® TR-10000	151 – 200 mm	10.000	98.100	43211





We are proud to be the leading global specialist in vibration isolation and vibration protection in the railway, construction and industry sectors.

Our innovative products are based on our own in-house developed materials such as Sylomer®,  $Sylodyn_{\circledast}$  and  $Sylodamp_{\circledast}$ , and are complemented by spring elements such as Isotop®.

Our applications effectively reduce noise and vibrations. They reduce wear, extend the service life of bedded components and improve application suitability, quality and comfort.

We specialise in integrated solutions and targeted services for sustainable vibration isolation. Our work is based on intensive research, climate-friendly production and decades of experience.









辿的は難滅に配義した日野を作っていま

